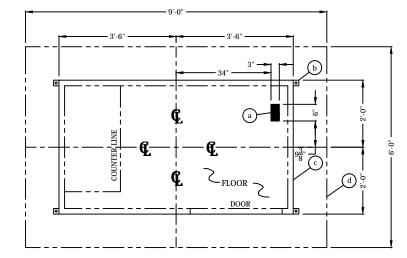
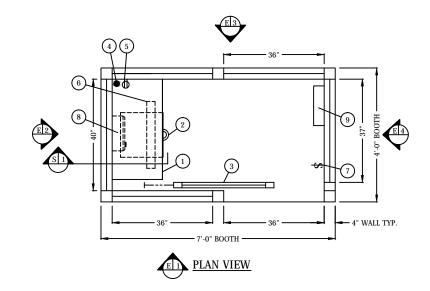


4" WALL SECTION · 2" X 2" GALV. STEEL TUBE BASE MEMBER CONTINUOUS WELD 4 SIDES STAINLESS STEEL 5/8" POWER FASTENERS "POWER-STUD" ANCHOR BOLT $4\frac{1}{2}$ " LENGTH CAT. NO. 7332 2" X 2" X 2" X 1/4" ANGLE IRON ANCHOR CLIP, ONE EACH CORNER



SERVICE ENTRANCE/ANCHOR BOLT LAYOUT



- a. SLOT IN FLOOR FOR ELECTRICAL SERVICE ENTRANCE TO C.B. PANEL.
- 2" X 2" X 1/4" (MIN) STEEL ANCHOR CLIP WITH A 3/4" ANCHOR BOLT HOLE, 4-REQ'D. ONE EACH h CORNER. ANCHOR BUILDING AFTER FINAL LOCATION. ANCHOR BOLTS NOT INCLUDED.
- OUTER EDGE OF BUILDING d. SUGGESTED MINIMUM FOUNDATION/SLAB.

GENERAL SITE INSTALLED ITEMS PROVIDED BY OTHERS

- PROVIDE 120V/240V, SINGLE PHASE, 3-WIRE SERVICE WITH GROUND
- CONCRETE FOUNDATION/SLAB MINIMUM 6" DEEP, 3,000 PSI MINIMUM (28 DAY ACI 318). THE 2. FOUNDATION/SLAB SHOULD BE A MINIMUM OF 24" WIDER THAN THE BUILDING FOOT PRINT DIMENSIONS. THIS IS TO PROVIDE A 12" CONCRETE BORDER ON EACH SIDE OF THE BUILDING
- 3. ADEQUATE SIZE DRILLED ANCHOR BOLTS. SUGGESTED SIZE: $\frac{1}{2} k'' x \, 4 \frac{1}{2} ''$ Power Fasteners "Power stud" catalog #7332.

COUNTER - 18" DEEP PAINTED GALVANIZED STEEL MOUNTED AT SILL.

- PAINTED STORAGE DRAWER. 2.
- DOOR 36" WIDE SLIDING STEEL WITH WEATHER-STRIPPING, BALL BEARING HANGERS, HEAVY DUTY TRACK, SAFETY GLAZING, HOOK BOLT LOCK, AND HARDWARE.
- 2" DIAMETER HOLE IN COUNTER FOR DROP CORDS.
- DUPLEX OUTLET MOUNTED BELOW COUNTER
- INTERIOR LIGHT CODE COMPLIANT LIGHT FIXTURE
- WALL SWITCH FOR INTERIOR LIGHT LOCATED ADJACENT TO C.B. PANEL.
- HEATER- WALL MOUNTED WITH INTEGRAL THERMOSTAT CONTROL.
- CIRCUIT BREAKER PANEL- 12 SPACE, 120/240V, 1 Ø-3 WIRE WITH GROUND. 100 AMP MAIN BREAKER INCLUDED. ALL BRANCH BREAKERS FOR FACTORY INSTALLED DEVICES PROVIDED.

NOTE: PAR-KUT BOOTHS ARE OF SINGLE UNIT WELDED STEEL CONSTRUCTION, FACTORY ASSEMBLED AND DELIVERED SET UP. FAILURE TO SECURELY ANCHOR BOOTH MAY RESULT IN OVERTURNING OF UNIT AND SERIOUS INJURY TO OCCUPANT.

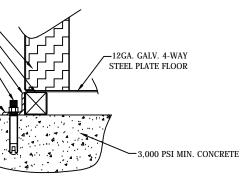
- Α. GLAZING - TEMPERED SAFETY GLAZING SET IN PAINTED STEEL EXTERIOR WINDOW FRAMES WITH REMOVABLE ALUMINUM INTERIOR GLAZING STOPS.
- PAINT- FINISH SHALL BE SINGLE COLOR OF CHOICE, IMRON POLYURETHANE HIGH GLOSS INDUSTRIAL COATING. SHALL BE APPLIED TO ALL EXPOSED METAL SURFACES. THIS EXCLUDES FLOOR, ROOF SURFACE, AND ANY STAINLESS STEEL COMPONENTS (IF USED).
- ELECTRICAL ALL WIRING BY PAR-KUT TO BE #12(MIN) STRANDED COPPER, THHN ENCLOSED IN $\chi^{\rm e}_{\rm c}({\rm Min})$ E.M.T. PER NATIONAL ELECTRIC CODE. ALL ELECTRICAL EQUIPMENT WILL BE LISTED BY U.L. OR EQUIVALENT RECOGNIZED NATIONAL TESTING LABORATORY. ALL WIRING TO TERMINATE AT C.B. PANEL. ALL CIRCUITS HAVE GREEN GROUND WIRE.
- BOOTH WILL HAVE NO CANOPY OVERHANG ON ANY SIDE.
- REMOVABLE LIFTING RING(S) ARE PROVIDED ON ROOF. F
- F. NO ON SITE WORK BY PAR-KUT.
- ACTUAL LOCATION OF ELECTRICAL DEVICES MAY VARY DUE TO INSTALLATION CONSTRAINTS, G. SHIPPING RESTRICTIONS. OR FOR PROPER PLACEMENT TO SATISFY APPLICABLE CODES.

NOTE: CONTRACTOR TO ASSURE 7'-5" CLEARANCE FOR BOOTH INSTALLATION. THIS BOOTH IS DESIGNED FOR INTERIOR/SHELTERED USE AND NOT INTENDED FOR PERMANENT EXPOSURE TO PRECIPITATION PPROVED B

- 4" INSULATION
- 14GA, GALV, STEEL ROOF, AND CEILING
- 2" X 4" GALV. STEEL TUBE
- PAINTED STEEL WINDOW FRAME
- CODE COMPLIANT LIGHT FIXTURE
 - TEMPERED SAFETY GLAZING
- 14GA. PAINTED GALV. STEEL COUNTER
 - PAINTED STORAGE DRAWER
 - DUPLEX OUTLET ·
 - 18GA. GALV. STEEL INNER PANEL
 - FAN FORCED HEATER
 - 4" INSULATION
 - 14GA. GALV. STEEL OUTER PANEL 12GA. GALV. 4-WAY DIAMOND PLATE STEEL FLOOR

2" X 2" GALV. STEEL TUBE BASE

BOOTH PAINT COLOR: GLAZING TINT COLOR



FIELD DRILLED ANCHOR BOLT DETAIL NO SCALE

THIS DRAWING IS FOR REFERENCE PURPOSES ONLY. PAR-KUT BUILDINGS MUST BE SECURELY ANCHORED IN PLACE AND ELECTRICAL SYSTEM MUST BE PROPERLY <u>GROUNDED</u>. ADEQUATE SIZED ANCHOR BOLTS SHALL BE USED. THE SIZE AND DEPTH OF THE ANCHORS SHOULD BE OF SUFFICIENT DESIGN TO WITHSTAND THE HIGHEST RECORDED WIND SPEEDS/SEISMIC DESIGN CATEGORY IN THE AREA OF INSTALLATION. CONSULT A PROFESSIONAL ENGINEER FAMILIAR WITH THE WEATHER CONDITIONS IN THE AREA

